
## How to Give an Attractive Speech in Front of the Camera: A Comprehensive Guide

In today's digital age, the ability to give an attractive speech in front of a camera is a valuable skill. Whether you're presenting to a live audience or recording a video message, your speech can make a lasting impression.



Be Confident With Camera: How To Give An Attractive Speech In Front Of Camera: Make Sure Your Voice Connects With Your Audience

★★★★ 5 out of 5

Language : English

File size : 21445 KB

Text-to-Speech : Enabled

Screen Reader : Supported

Enhanced typesetting : Enabled

Print length : 236 pages

Lending



However, delivering an effective speech in front of the camera can be daunting. The lack of direct feedback and the added pressure of being recorded can make it difficult to stay confident and engaged.

: Enabled

That's why we've put together this comprehensive guide to help you give an attractive speech in front of the camera. We'll cover everything from speech writing to delivery, so you can feel confident and prepared the next time you step in front of the lens.

#### **Chapter 1: Speech Writing**

The first step to giving an attractive speech is writing a strong and engaging text. Here are a few tips to keep in mind:

\* Know your audience. Who are you speaking to? What do they know about the topic? What are their interests? Tailoring your speech to your audience will help you connect with them and keep them engaged. \* Choose a topic that you're passionate about. This will come through in your delivery and make your speech more engaging. \* Organize your speech logically. A well-organized speech will be easy for your audience to follow and understand. Use an outline to plan out your main points and supporting evidence. \* Write engaging content. Your speech should be interesting and informative. Use vivid language, personal anecdotes, and humor to keep your audience engaged. \* Practice your speech. The more you practice, the more confident you'll feel when you deliver your speech. Practice aloud in front of a mirror or with a friend or family member.

#### **Chapter 2: Speech Delivery**

Once you've written a strong speech, it's time to focus on delivery. Here are a few tips to help you deliver an attractive speech in front of the camera:

\* Make eye contact with the camera. This will help you connect with your audience and make your speech more personal. \* Speak clearly and confidently. Your audience needs to be able to understand what you're saying. Project your voice and speak at a moderate pace. \* Use body language to your advantage. Stand up straight and use gestures to emphasize your points. Avoid fidgeting or crossing your arms, as this can make you appear nervous or unapproachable. \* Dress professionally. Your appearance can impact your credibility, so dress appropriately for the

occasion. \* **Be yourself.** The best way to give an attractive speech is to be yourself. Don't try to be someone you're not. Your audience will appreciate your authenticity.

#### **Chapter 3: Stage Presence**

Your stage presence is just as important as your speech content and delivery. Here are a few tips to help you project confidence and charisma in front of the camera:

\* Be enthusiastic. Your enthusiasm will be contagious and will help to engage your audience. \* Smile. A smile can make you appear more approachable and friendly. \* Move around. Don't be afraid to move around the stage or set. This will help you to connect with your audience and keep them engaged. \* Use props. Props can help you to illustrate your points and make your speech more memorable. \* Connect with your audience. Make eye contact with your audience and speak to them directly. This will help you to build a rapport with them and make your speech more personal.

#### **Chapter 4: Speech Analysis**


Once you've given your speech, it's important to analyze it and identify areas for improvement. Here are a few questions to ask yourself:

\* What went well? \* What could have been improved? \* What did my audience respond to? \* What could I have done differently to make my speech more effective?

By analyzing your speech, you can learn from your mistakes and improve your skills for next time.

Giving an attractive speech in front of the camera can be a challenging but rewarding experience. By following the tips in this guide, you can develop the skills and confidence you need to deliver a speech that will captivate your audience.

Remember, the most important thing is to be yourself and to connect with your audience on a human level. By following these tips, you can give an attractive speech that will leave a lasting impression.



# Be Confident With Camera: How To Give An Attractive Speech In Front Of Camera: Make Sure Your Voice Connects With Your Audience

★ ★ ★ ★ 5 out of 5

Language : English

File size : 21445 KB

Text-to-Speech : Enabled


Screen Reader : Supported

Enhanced typesetting: Enabled

Print length : 236 pages


Lending : Enabled





#### How to Be Creative in Textile Art: A Comprehensive Guide for Beginners and Experienced Artists

Textile art is a versatile and expressive medium that offers endless possibilities for creativity. Whether you're new to textile art or an...



### Master the Art of Grilling with "The BBQ Sauces Cookbook"

Are you tired of the same old boring BBQ sauces? Do you crave something new and exciting to tantalize your taste buds at your next backyard grilling party? If...